
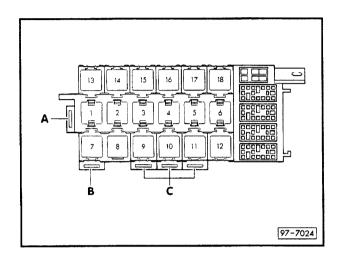
Electrical seat adjustment

from July 1992

Position of relays – also see "Fitting Locations" Relay plate with fuse holder:



Auxiliary relay carrier, front (under dash panel, left)



Position of relays:

Position of relays:

Fuse colours


30 A - green

25 A - white

20 A - yellow

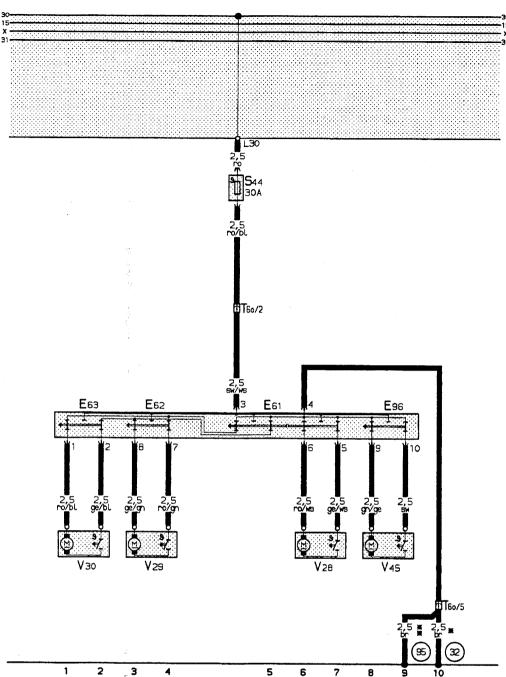
15 A – blue

10 A – red 5 A – beige Auxiliary relay carrier, rear (under rear seat bench, left)



Position of relays:

Electrical seat adjustment



Wiring colours:

ro = red

sw = black

br = brown

ge = yellow

gn = green bl = blue

gr = grey

ws = white

li = purple

- E 61 - Switch for driver's seat height and longitudinal adjustment
- E 62 - Driver's seat front height adjustment switch
- E 63 - Driver's seat rear height adjustment switch
- E 96 - Switch for driver's seat backrest adjustment
- S 44 - Thermo fuse 1 for seat adjustment
- T 60 - Connector 6 pin, brown, under driver's seat
- V 28 - Motor for driver's seat fore and aft adjustment
- V 29 - Motor for driver's seat front height adjustment
- V 30 - Motor for driver's seat rear height adjustment V 45 - Motor for driver's backrest adjustment
- 32 - Earth wire, above steering gear
- 95) - Earth connection - 1 -, in wiring loom, seat adjuster
- only on vehicles without seat heating
- only on vehicles with seat heating

97-15405