
## Heated rear window (vehicles with air conditioner)

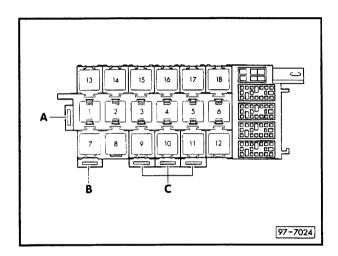
from July 1992

Position of relays – see also "Fitting Locations"

Relay plate with fuse holder:



Auxiliary relay carrier, front (below dash panel, left)



**Relay positions:** 

Relay positions:

Auxiliary relay carrier, rear (under rear seat, left)

19 20 21 22 19 5 5 5 5 5 5 5 5 5 5 5 5 5 5 5 5 5 5 5	
97-70	26

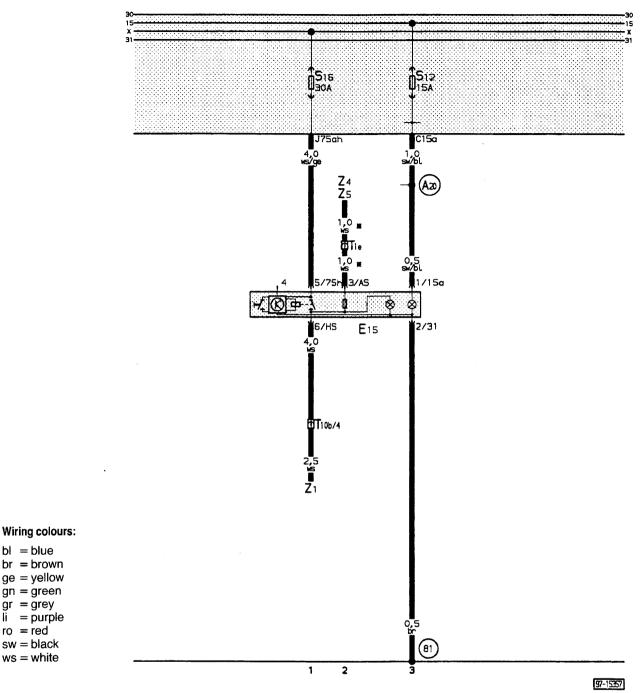
**Fuse colours** 

30 A - green 25 A - white 20 A - yellow 15 A - blue 10 A - red 5 A - beige

Relay positions:

Edition 11.92 000.5452.28.20

## Heated rear window (vehicles with air conditioner)



- E 15 - Heated rear window switch
- Connector single, green, behind dash panel, left T1e
- T 10b Connector 10 pin, brown, connector point in aux. relay carrier
- Z 1 Z 4
- Heated rear windowHeated outer mirror (driver's side)
- Ζ5 - Heated outer mirror (passenger side)
- 81 - Earth connection - 1 -, in dash panel wiring loom
- 1 - Connection (15a), in dash panel wiring loom
- only with electrically adjusted and heated outer mirrors

Note: See Current flow diagram No. 50/19 for illustration of heated rear window (vehicles without air conditioner).