
Airbag

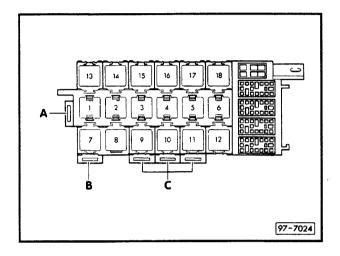
from October 1992

Position of relays see also "Fitting Locations"

Relay plate with fuse holder:




Auxiliary relay carrier, front (under dash panel, left)



Relay positions:

9 - Relay for airbag warning lamp

Auxiliary relay carrier, rear (under seat bench, left)



Relay positions:

Fuse colours

Relay positions:

30 A – green

25 A – white

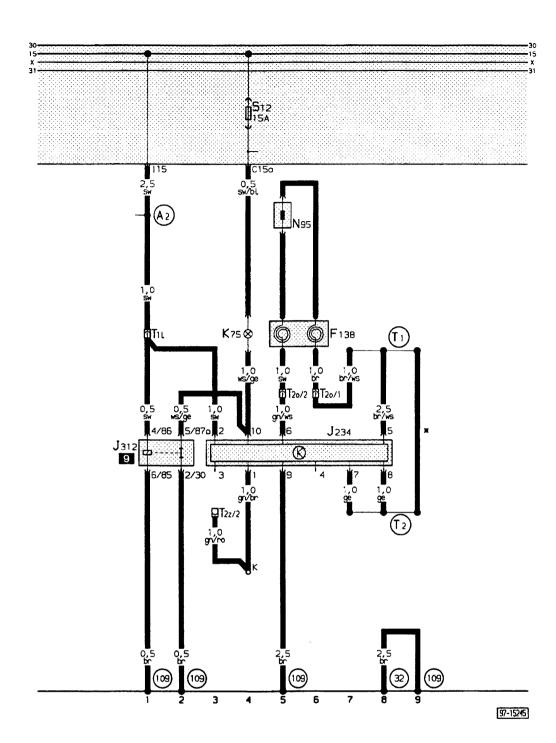
20 A - yellow

15 A – blue

10 A - red

5 A - beige

Airbag



Wiring colours:

- bl = blue
- br = brown
- ge = yellow
- gn = green
- gr = grey
- li = purple
- ro = red
- sw = black
- ws = white
- F 138 Coil spring for airbag
- J 178 Airbag triggering unit
- J 234 Control unit for airbag
- K 75 Airbag warning lamp
- N 95 Airbag igniter driver's side
- T 11 Connector single, red, behind dash panel, left
- T 20 Connector 2 pin, red, behind dash panel
- T 2z Connector 2 pin, white, in plenum chamber near relay plate (diagnosis plug)
- Earth point, behind dash panel, left
- Earth connection, in airbag wiring loom
- Positive (+) connection (15), in dash panel wiring loom
- Positive (+) connection 1 –, in airbag wiring loom

- Positive (+) connection 2 –, in airbag wiring loom
 - Resistance wire 2.5 ohms
- K Wiring adaptor for diagnosis plug (K-wire)

Note: wiring adaptors are mounted on frame of relay carrier (in plenum chamber)